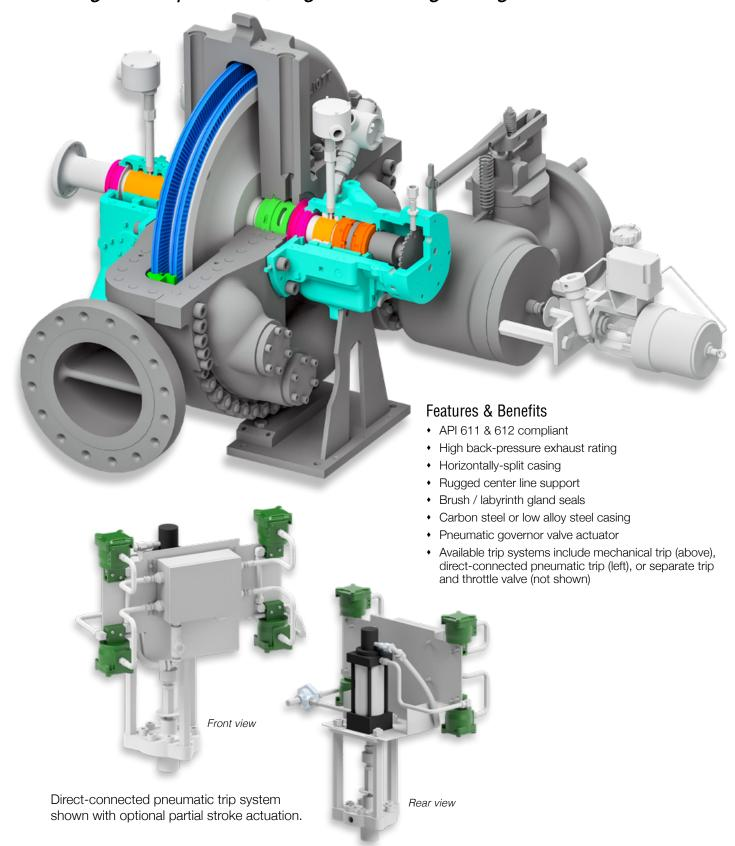
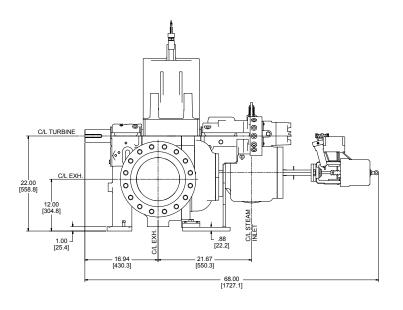


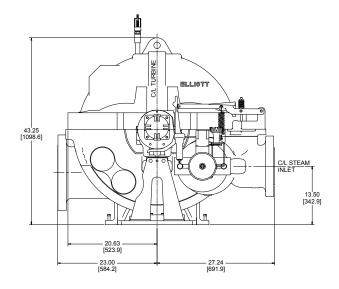
DYRHH STEAM TURBINE

High back-pressure, large frame single-stage steam turbine



Elliott YR turbines are superbly-engineered, rugged and reliable pieces of precision turbomachinery found in many applications such as driving pumps, compressors, fans, blowers, generators, sugar mill tandems, cane shredders, paper mill line shafts and many other applications.





Application Range & Data:

Power 5,700 hp / 4,250 kW

Speed 7,000 rpm

Inlet Pressure 900 psig / 62 barg

Inlet Temperature 900 F / 482 C


Exhaust Pressure 350 psig / 24 barg

Inlet Size 3", 4", 6", 8" – 600#

4", 6" - 900#

Exhaust Size 10" - 300#

Weight 3,800 lbs / 1,723 kgs






901 North Fourth Street Jeannette, PA 15644-1473 Phone: 724-527-2811 Fax: 724-600-8442

Email: info@elliott-turbo.com

www.elliott-turbo.com



© 2018 Elliott Group